
# **Practitioner Web**



Get Help

#### Get Help From Support

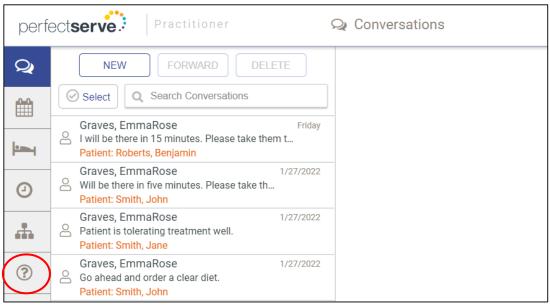
1. Go to www.perfectserve.com and click Sign In.



2. Enter your PerfectServe, or hospital-issued, credentials; then, click Sign In.



3. Select **Get Help** from the navigation menu.



- 4. Select how you want to reach Support for assistance.
  - Start a live chat
  - Submit a ticket
  - Call Support at 877-844-7727



1

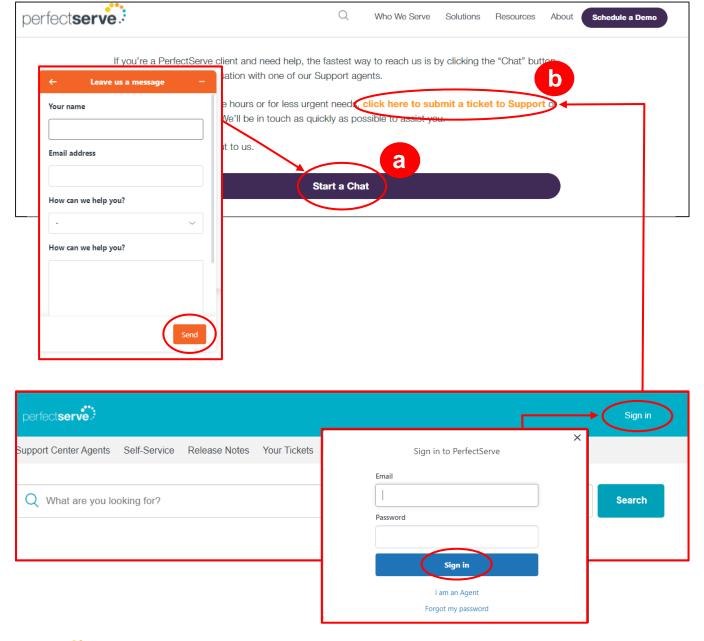
## **Practitioner Web**





#### Get Help From Support continued

- a) To initiate a chat session with a Support Center Specialist, click Start a Chat.
  - Enter information in the appropriate fields and click Start chat.
- b) Select Click here to submit a ticket to Support to create a ticket for assistance.
  - 1. Select **Sign In** to log in and track previous tickets to Support.
  - 2. Enter your login credentials; then, click Sign In.



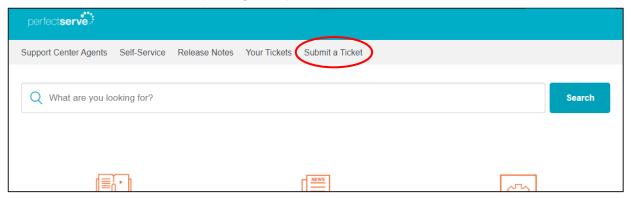




Get Help

### Get Help From Support continued

3. Select Submit a Ticket in the top navigation panel.



4. Select the issue from the drop-down menu. Complete all required fields and when finished, click **Submit**.

